

Help Reference Guide

Force Group Management

Overview

The Force Systems Management module Force Group Management process provides the ability to view or update Force Group information. Force Group is the third tier of the structure.

Navigation

MASTER DATA MGMT > Force Group Management > Force Group Management page

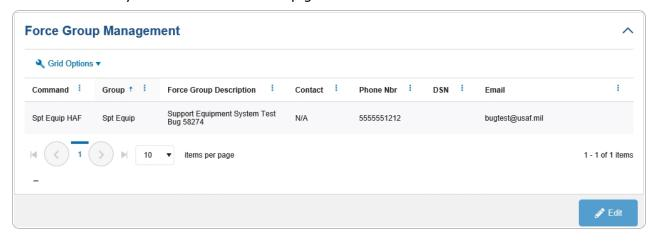
Procedures

View a Force Group

Selecting at any point of this procedure removes all revisions and closes the page.

Selecting retains the information and returns to the previous page. **Bold** numbered steps are required.

View the Force system in the Force Group grid.





Help Reference Guide

Update a Force Group

- 1. Select the desired record.
- 2. Select . The **Update the Force Group System** page appears.





Update a Force Group System

Navigation

MASTER DATA MGMT > Force Group Management > Force Group Details page

Procedures

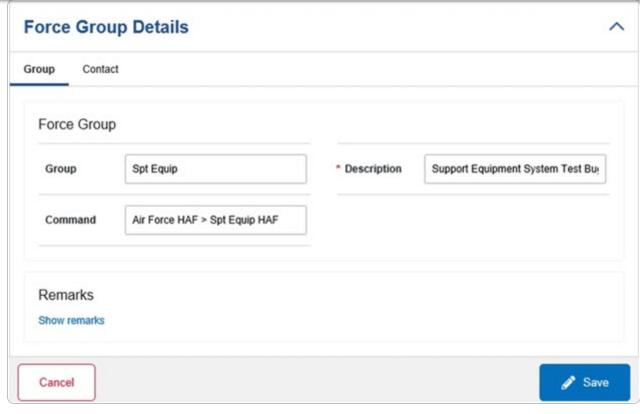
Update a Force Group

Selecting at any point of this procedure removes all revisions and closes the page. **Bold** numbered steps are required.

- 1. Select the desired entry. The Force Group is highlighted.
- 2. Select . The **Force Group Details** page displays.



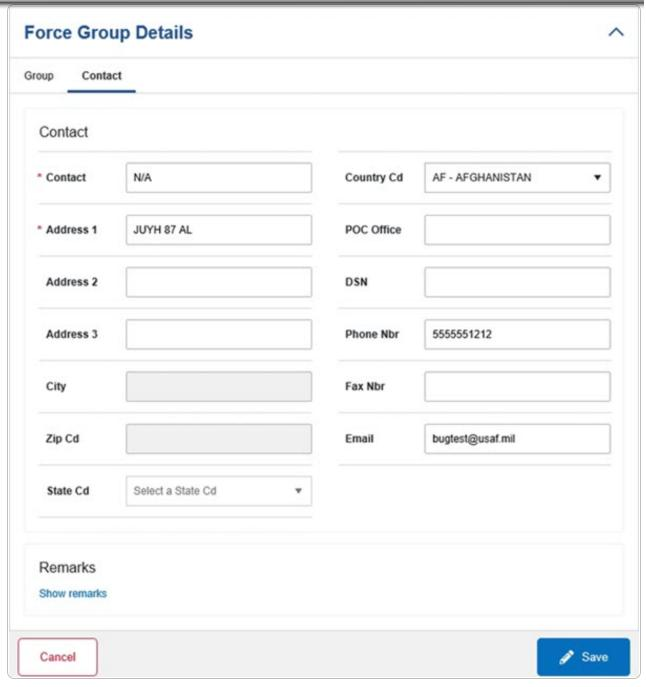
Help Reference Guide



- **A.** Update the Description, entering the revised information in the field provided. *This is an 250 alphanumeric character field.*
- 3. Select the Contact Tab. *The Group tab closes and the Contact tab opens.*







- **A.** Update the Contact, entering the revised name in the field provided. *This is an 50 alphanumeric character field.*
- **B.** Update the Address 1, entering the revised primary residence of the Contact in the field provided. *This is an 25 alphanumeric character field.*



4. Select Select The **Force Group Details** page closes, and the **Force Group Management** page displays the updated information.